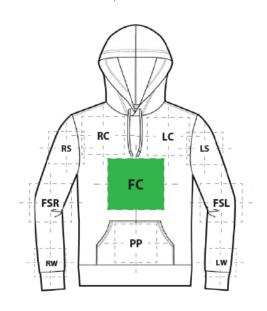
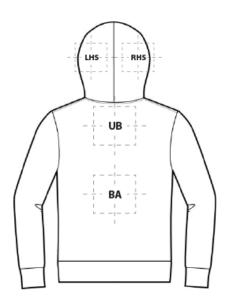
DECORATION SPEC SHEET

BELLA+CANVAS

BC3719 BELLA+CANVAS [®] Unisex Sponge Fleece Pullover Hoodie





FRONT DECORATION DIMENSIONS					
FC	Full Chest	10"H x 12"W	Primary		
LC	Left Chest	4"H x 4"W			
PP	Pouch Pocket	6"H x 8"W			
RC	Right Chest	4"H x 4"W			

BACK DECORATION DIMENSIONS				
ВА	Back	20"H x 12"W		
UB	Upper Back	4"H x 14"W		

SLEEVE DECORATION DIMENSIONS					
FSL	Full Sleeve Left	4"H x 20"W			
FSR	Full Sleeve Right	4"H x 20"W			
LS	Left Shoulder	4"H x 4"W			
LW	Left Wrist	4"H x 4"W			
RS	Right Shoulder	4"H x 4"W			
RW	Right Wrist	4"H x 4"W			

DECORATION SPEC SHEET

BELLA+CANVAS.

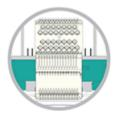
BC3719 BELLA+CANVAS® Unisex Sponge Fleece

Pullover Hoodie

LHS	Left Hood Side	10"H x 8"W	
RHS	Right Hood Side	10"H x 8"W	

Decoration range is dependent on product, decoration method and equipment used. Allow for 1/8" per size. Sizing is based off: Adult–L, Women's–M, Youth–L, Girls–M. Please consult with your decorator or supplier.

DECORATION TECHNIQUES









EMBROIDERY

SCREEN PRINTING

HEAT TRANSFERS

PAD PRINTING

ESSENTIAL PRODUCT INFORMATION

Due to the nature of cotton/polyester blends, special care must be taken throughout the decoration process when heat is applied for curing. Please consult with your decorator or material supplier.

TIPS FROM OUR EXPERTS BY DECORATION TECHNIQUE



EMBROIDERY

Embroidery is the art of embellishing a piece of apparel with a needle and thread or yarn creating stunning visual representations of various types of art. This is achieved by converting logos in a digitizing software and using various stitch patterns, angles, density and stitch types to create depth, movement and detail. Thread can be made from many materials. The most commonly used threads are polyester and rayon. There are also options such as metallic, cotton, nylon, silk and even Nomex thread for fire resistance. Embroidery has a very high-perceived value and is popular for use on most apparel, bags, hats, luggage, blankets and more!



SCREEN PRINTING

An imprinting method in which the image is transferred to the fabric. Ink is squeegeed through a stenciled screen stretched over a frame and then cured in a dryer.

Low-cure poly inks are required. Grey or black bleed blockers may be necessary. For best results, due to the fabric weight and possible moisture retention, preheating or tunnel drying may be needed prior to production.

DECORATION SPEC SHEET

BELLA+CANVAS.

BC3719 BELLA+CANVAS® Unisex Sponge Fleece

Pullover Hoodie



HEAT TRANSFERS

A graphic, name and or number applied to a textile with a heat press. Great for quantities of any size, sports name and numbering, fashion, performance wear, print on demand programs and on-site decorating events.

Heat transfers with low cure adhesive and bleed blockers are required for this product. For best results, due to the fabric weight and possible moisture retention, preheating or tunnel drying may be needed prior to production.



PAD PRINTING

Pad printing uses a soft silicone pad to transfer an image taken from a plate etched with a reversed logo, similar to a rubber stamp. Images can be very small and detailed and can be up to 5½ inches in diameter. Pad printers are capable of printing up to six colors, however most industry printers use one to two colors at most when printing on apparel. Pad printing is a popular trend for tagless label printing. The prints are soft, durable and capable of high and low volume production. Pad printing is great for sling bags, totes and other items that are difficult to decorate, as well as styles that are heat sensitive.