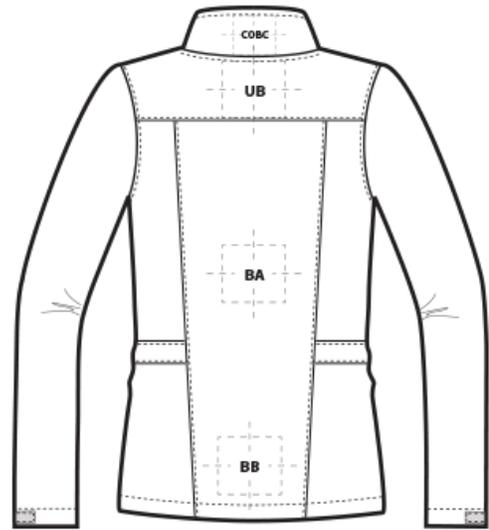
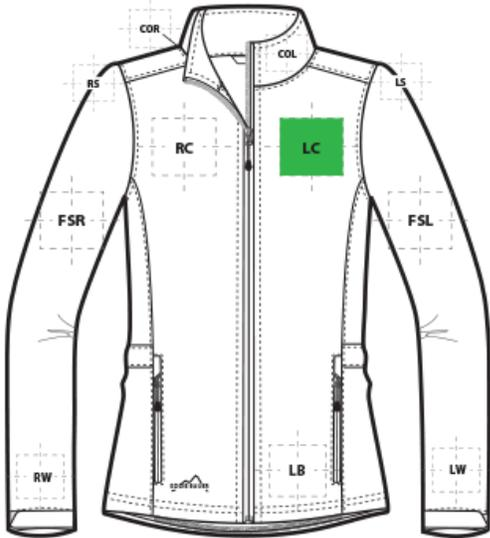


DECORATION SPEC SHEET

Eddie Bauer

EB533 Eddie Bauer® Ladies Shaded Crosshatch Soft Shell Jacket



FRONT DECORATION DIMENSIONS

| FRONT DECORATION DIMENSIONS | | | |
|-----------------------------|--------------|-----------|---------|
| COL | Collar Left | 2"H x 3"W | |
| COR | Collar Right | 2"H x 3"W | |
| LB | Left Bottom | 4"H x 4"W | |
| LC | Left Chest | 4"Hx4"W | Primary |
| RC | Right Chest | 4"Hx4"W | |

BACK DECORATION DIMENSIONS

| BACK DECORATION DIMENSIONS | | | |
|----------------------------|-------------|------------|--|
| BA | Back | 19"H x 8"W | |
| BB | Back Bottom | 6"H x 14"W | |
| COBC | Collar Back | 2"H x 6"W | |
| UB | Upper Back | 2"H x 14"W | |

SLEEVE DECORATION DIMENSIONS

| SLEEVE DECORATION DIMENSIONS | | | |
|------------------------------|-------------------|------------|--|
| FSL | Full Sleeve Left | 20"H x 4"W | |
| FSR | Full Sleeve Right | 20"H x 4"W | |
| LS | Left Shoulder | 4"H x 4"W | |
| LW | Left Wrist | 4"H x 4"W | |
| RS | Right Shoulder | 4"H x 4"W | |

DECORATION SPEC SHEET

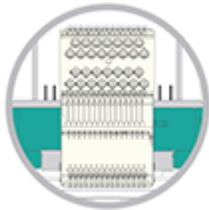
Eddie Bauer

EB533 Eddie Bauer® Ladies Shaded Crosshatch Soft Shell Jacket

| | | | |
|----|-------------|-----------|--|
| RW | Right Wrist | 4"H x 4"W | |
|----|-------------|-----------|--|

Decoration range is dependent on product, decoration method and equipment used. Allow for 1/8" per size. Sizing is based off: Adult-L, Women's-M, Youth-L, Girls-M. Please consult with your decorator or supplier.

DECORATION TECHNIQUES



EMBROIDERY



HEAT TRANSFERS



PAD PRINTING

ESSENTIAL PRODUCT INFORMATION

Due to the nature of 100% polyester fabrics, special care must be taken throughout the decoration process when heat is applied for curing. Please consult with your decorator or material supplier.

Due to the nature of water resistant coatings, special care must be taken throughout the decoration process. An ink catalyst additive or special adhesive heat transfer is required. Please consult with your decorator or material supplier.

TIPS FROM OUR EXPERTS BY DECORATION TECHNIQUE



EMBROIDERY

Embroidery is the art of embellishing a piece of apparel with a needle and thread or yarn creating stunning visual representations of various types of art. This is achieved by converting logos in a digitizing software and using various stitch patterns, angles, density and stitch types to create depth, movement and detail. Thread can be made from many materials. The most commonly used threads are polyester and rayon. There are also options such as metallic, cotton, nylon, silk and even Nomex thread for fire resistance. Embroidery has a very high-perceived value and is popular for use on most apparel, bags, hats, luggage, blankets and more!

In order to maintain waterproof integrity, please consult with your decorator, equipment, and consumable supplier for best practices.

DECORATION SPEC SHEET

Eddie Bauer

EB533 Eddie Bauer® Ladies Shaded Crosshatch Soft Shell Jacket



HEAT TRANSFERS

A graphic, name and or number applied to a textile with a heat press. Great for quantities of any size, sports name and numbering, fashion, performance wear, print on demand programs and on-site decorating events.

Heat transfers with low cure adhesive and bleed blockers are required for this product. Avoid hot-stacking when decorating 100% polyester, blends, and pigment dye fabrics.



PAD PRINTING

Pad printing uses a soft silicone pad to transfer an image taken from a plate etched with a reversed logo, similar to a rubber stamp. Images can be very small and detailed and can be up to 5½ inches in diameter. Pad printers are capable of printing up to six colors, however most industry printers use one to two colors at most when printing on apparel. Pad printing is a popular trend for tagless label printing. The prints are soft, durable and capable of high and low volume production. Pad printing is great for sling bags, totes and other items that are difficult to decorate, as well as styles that are heat sensitive.

Please consult with your decorator, distributor or supplier for further information. For any questions, please email orders@printwear.io | Visit Printwear.io