
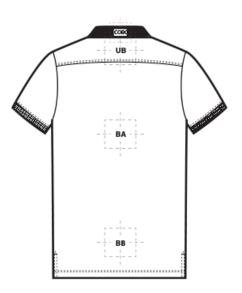
# **DECORATION SPEC SHEET**



## NEA300 New Era® Venue Home Plate Polo





FRONT DECORATION DIMENSIONS					
COL	Collar Left	1"H x 4"H			
COR	Collar Right	1"H x 4"H			
LB	Left Bottom	4"H x 4" W			
LC	Left Chest	4"H x 4" W	Primary		
RB	Right Bottom	4"H x 4" W			
RC	Right Chest	4"H x 4" W			

BACK DECORATION DIMENSIONS				
ВА	Back	18"H x 12"W		
ВВ	Back Bottom	6"H x 14"W		
СОВС	Collar Back	1"H x 4"W		
UB	Upper Back	1"H x 12"W		

SLEEVE DECORATION DIMENSIONS					
RS	Right Shoulder	4"H x 4"W			

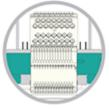
Decoration range is dependent on product, decoration method and equipment used. Allow for 1/8" per size. Sizing is based off: Adult–L, Women's–M, Youth–L, Girls–M. Please consult with your decorator or supplier.

# **DECORATION SPEC SHEET**



### NEA300 New Era® Venue Home Plate Polo

#### **DECORATION TECHNIQUES**









**EMBROIDERY** 

**SCREEN PRINTING** 

**HEAT TRANSFERS** 

**PAD PRINTING** 

#### ESSENTIAL PRODUCT INFORMATION

Due to the nature of cotton/polyester blends, special care must be taken throughout the decoration process when heat is applied for curing. Please consult with your decorator or material supplier.

### TIPS FROM OUR EXPERTS BY DECORATION TECHNIQUE



#### **EMBROIDERY**

Embroidery is the art of embellishing a piece of apparel with a needle and thread or yarn creating stunning visual representations of various types of art. This is achieved by converting logos in a digitizing software and using various stitch patterns, angles, density and stitch types to create depth, movement and detail. Thread can be made from many materials. The most commonly used threads are polyester and rayon. There are also options such as metallic, cotton, nylon, silk and even Nomex thread for fire resistance. Embroidery has a very high-perceived value and is popular for use on most apparel, bags, hats, luggage, blankets and more!

For best results on a Pique fabric, a Ball Point needle is recommended.



#### **SCREEN PRINTING**

An imprinting method in which the image is transferred to the fabric. Ink is squeegeed through a stenciled screen stretched over a frame and then cured in a dryer.

Grey or Black Bleed Blocker; Low Cure Poly Inks; 100% Poly, Blends, and Pigment Dye: Avoid hot stacking and catch bins.; \*Please consult with your decorator, equipment, and consumable supplier.\*

# **DECORATION SPEC SHEET**



### NEA300 New Era® Venue Home Plate Polo



#### **HEAT TRANSFERS**

A graphic, name and or number applied to a textile with a heat press. Great for quantities of any size, sports name and numbering, fashion, performance wear, print on demand programs and on-site decorating events.

Bleed Blocker; Low Temp; 100% Poly, Blends, and Pigment Dye: Avoid hot stacking.; \*Please consult with your decorator, equipment, and consumable supplier.\*



#### **PAD PRINTING**

Pad printing uses a soft silicone pad to transfer an image taken from a plate etched with a reversed logo, similar to a rubber stamp. Images can be very small and detailed and can be up to 5½ inches in diameter. Pad printers are capable of printing up to six colors, however most industry printers use one to two colors at most when printing on apparel. Pad printing is a popular trend for tagless label printing. The prints are soft, durable and capable of high and low volume production. Pad printing is great for sling bags, totes and other items that are difficult to decorate, as well as styles that are heat sensitive.